
MACHVISION

(3563 TT)

Presenter:
Chairman - Dr. Collin Wang
General Manager - Jasper Chen

2018/7/24







KLA-Tencor US

\$106.92

Cognex US

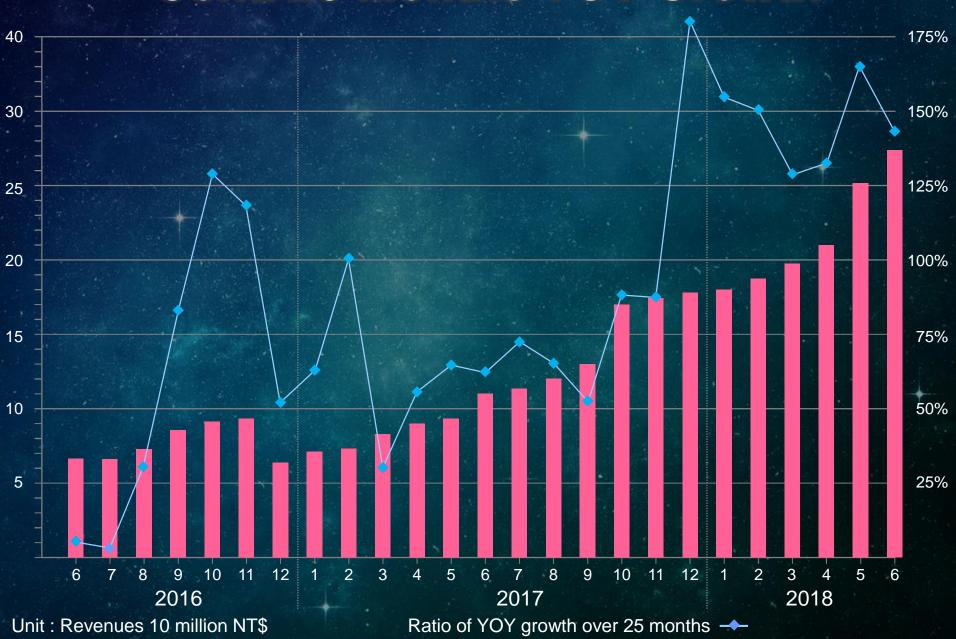
\$44.95

Keyence Japan

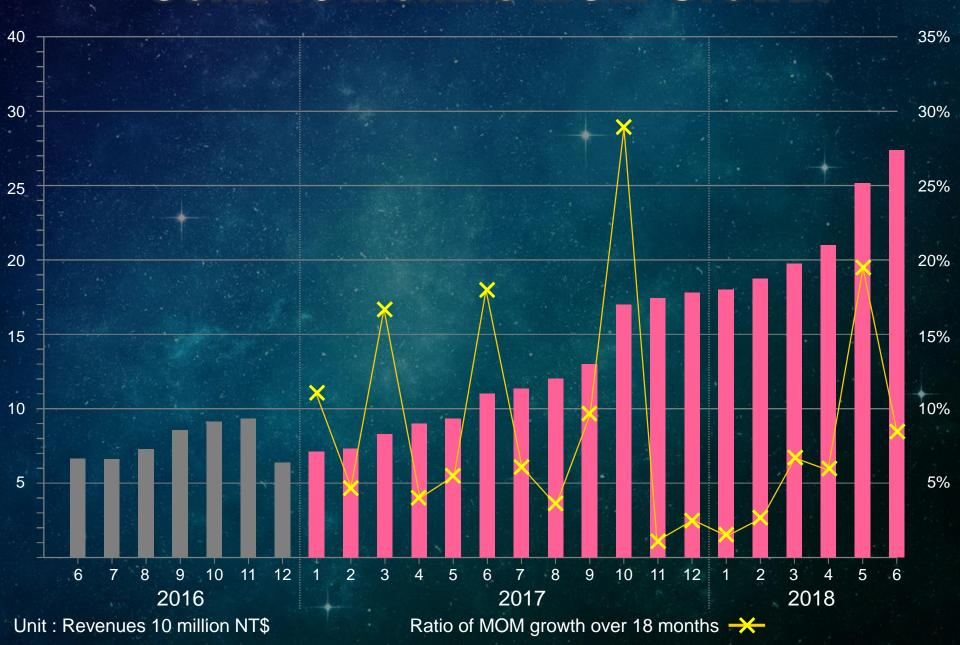
¥57,890



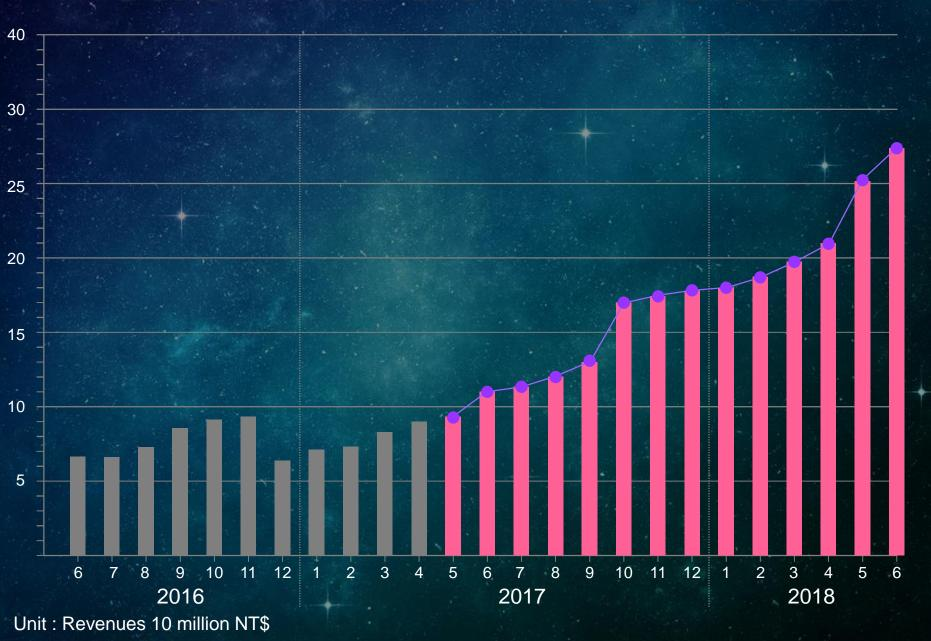
Cont. 25 Months YOY Growth



Cont. 18 Months MOM Growth



Cont. 14 Months Record Created



MACHVISION made great progress in 2018 top 2000 companies - rank in Commonwealth Magazine



營運績效50強

Operating Performance: 3rd

排名	公司名稱 '15年~'17年 營收成長率 (%)		'15年~'17年 税後純益成長率 (%)		'17年 股東權益報酬率 (%)		'17年 營收成長率 (%)		'17年 税後純益成長率 (%)		'15年~'17年 税後純益總和 (億元)			
			得分		得分		得分		得分		得分		得分	得分
1	美律實業	47.64	20	137.71	19	26.43	19	57.50	19	80.11	19	62.74	18	114
1	信義房屋仲介	53.85	20	122.93	19	24.52	18	134.64	20	204.67	20	42.87	17	114
3	牧德科技	52.63	20	70.64	17	33.29	20	75.43	20	132.66	20	8.21	10	107
4	環友電子	57.72	20	369.04	20	25.67	19	67.10	20	70.24	18	4.67	6	103
5	奇力新電子	62.96	20	62.35	16	16.99	12	134.64	20	117.38	19	27.15	15	102
5	亞德客國際集團	24.88	17	55.32	15	20.67	15	29.15	18	71.96	18	65.87	19	102
7	榮成紙業	31.96	18	103.68	18	13.83	9	43.69	19	61.32	18	72.26	19	101
7	長華科技	345.58	20	253.19	20	14.35	10	349.94	20	279.38	20	9.89	11	101
9	合邦電子	95.37	20	287.30	20	28.57	19	38.19	19	400.00	20	0.38	1	99
9	智邦科技	21.38	16	48.14	15	26.52	19	24.10	16	35.54	15	56.13	18	99
11	致茂電子	23.99	17	43.80	14	19.00	14	28.19	17	48.72	17	55.15	18	97
11	健信科技工業	29.26	18	397.13	20	23.67	18	33.16	18	440.63	20	2.12	3	97
11	長虹建設	49.59	20	113.08	18	21.98	17	31.62	18	9.42	6	64.92	18	97
14	綠河	33.29	19	57.45	16	23.72	18	22.25	16	34.28	14	15.23	13	96
14	大江生醫	40.42	19	69.78	17	20.83	15	30.93	18	37.98	15	14.75	12	96
16	威馳克媒體集團	29.65	18	65.01	16	34.62	20	25.70	17	43.36	16	6.69	8	95
16	柏文健康事業	37.23	19	45.18	14	22.42	17	34.14	19	77.92	19	5.58	7	95
18	中貿國際	48.87	20	33.82	12	25.37	18	65.67	20	25.98	12	12.89	12	94

MSCI Included MACHVISION to the MSCI Global Small Cap Indexes



Awarded the 3rd

Excellent Enterprises as Backbones

卓越中堅企業

牧德科技 股份有限公司

經濟部 敬贈 中華民國104年5月

"Five Arrows of Machvision"

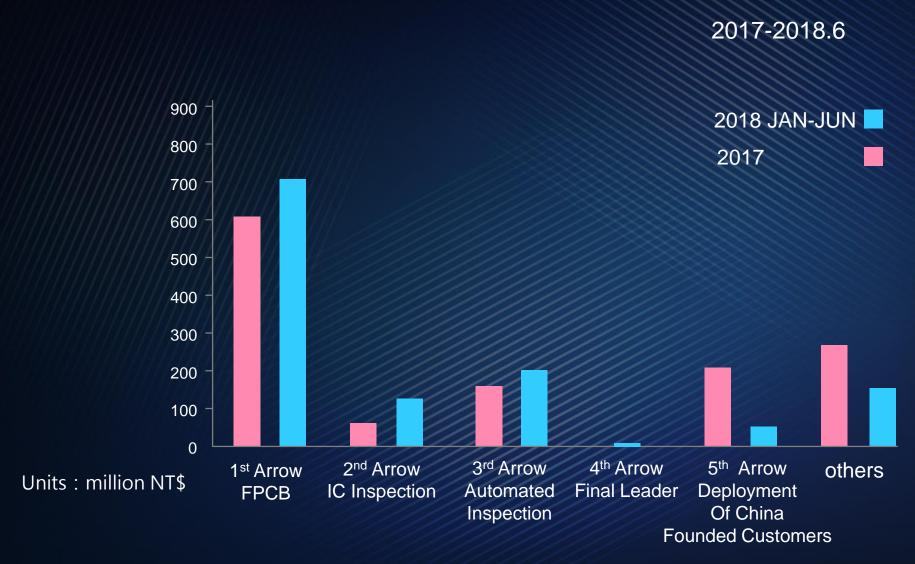
- 1 The demand for FPCB inspection is increasing
- 2 Huge potential for semiconductor inspection

PCB firms willing to replace human visual inspection

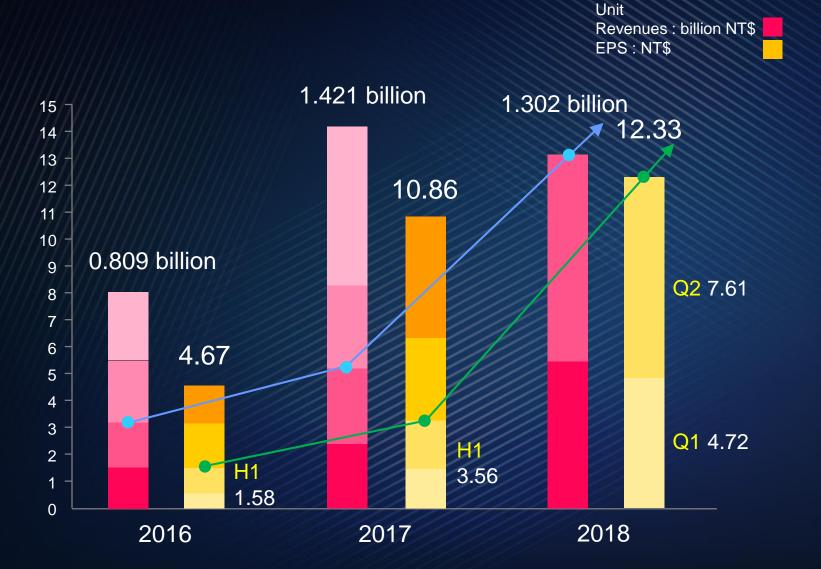


- Automated measurement requirement for FPCB and PCB
- 5 Launch new products for Chinese-funded PCB shops

Revenues Contribution from Five Arrows



Revenues vs. EPS



Dividends Distribution of Recent Years



Summary

Sales

- To increase revenues by continuous promoting "Five Arrows"
- ► To expand business efficiency by integrating of sales alliances

R&D

- To consolidate leadership of market by extensively investing in Al and Industry 4.0 interfaces
- To increase momentum of business growth by continuous investing in R&D of innovation products

Manufacture

► To increase production efficiency by improving production SOP and shortening assembling time



Happiness Enterprise

- 1. Effective & Pleasure Working Environment
- 2. Healthy Employee 3. Family Harmony
 - 4. Charity Devoting









